
SANTA CRUZ COUNTY 2014 CROP REPORT





OFFICE OF THE AGRICULTURAL COMMISSIONER

MARY LOU NICOLETTI AGRICULTURAL COMMISSIONER SEALER OF WEIGHTS AND MEASURES DIRECTOR, MOSQUITO AND VECTOR CONTROL

Karen Ross, Secretary, California Department of Food and Agriculture And The Honorable Board of Supervisors of the County of Santa Cruz Greg Caput, 4th District, Chair John Leopold 1st District Zach Friend 2nd District Ryan Coonerty 3rd District Bruce McPherson 5th District

In accordance with the provisions of Section 2279 of the California Food and Agricultural Code, I am pleased to submit the 2014 Crop Report for Santa Cruz County. The report represents estimated acreage, yield, and gross value of agricultural products in Santa Cruz County.

The total gross production value of Santa Cruz County agricultural commodities for 2014 was \$616,456,000. This is a 2.86% increase of \$17,188,000 above the 2013 production value of \$599,268,000. The overall acreage in the county devoted to agriculture remained largely unchanged from 2013.

Crop values, acreage, and yield vary from year to year and are influenced by many factors including weather, labor, market demand and crop rotation. Overall production values remain high because of exceptionally fertile soil, a climate that allows for year around production, and consumer demand for high value crops. Many value-added and organically produced commodities are grown in this region. The figures presented are gross values and do not represent net profit or loss. They also do not reflect the total contribution of agriculture to the economy of Santa Cruz County. Processing, transportation, marketing, employment, and other farm-related services significantly multiply the reported gross production values to benefit the local economy.

Santa Cruz County, unlike other parts of California, does not depend upon delivered water. Our growers rely upon the underground aquifer and are very aware of the fragile nature of this resource. Growers use drip irrigation when possible. Many growers employ sophisticated technology to monitor soil moisture to ensure efficient use and timing of irrigation.

I would like to express my sincere appreciation to all of the farmers, ranchers, boards, commissions, and agencies who contributed vital data without which this report would not be possible, as well as to my staff for their dedication to compiling and producing the 2014 Santa Cruz County Crop Report.

Respectfully submitted,

Mary Low herolette

Mary Lou Nicoletti, Agricultural Commissioner

STAFF MEMBERS - 2014

Agricultural Commissioner, Sealer of Weights & Measures Director of Mosquito and Vector Control Mary Lou Nicoletti

Deputy Agricultural Commissioner

Pamela Cassar Juan Hidalgo Assistant Vector Control Manager Paul Binding

Agricultural Weights & Measures Inspector

Prabjhot Brar Tony Dennis Shane DeVine David George Hilda Haro Renee Inlow Andrew Kimura Walter Mayeda Benito Mendoza II Jason Perez Alberto Vinuela

Vector Control Specialist

Melanie Benedetti Steve Driscoll Jacob Jones Nader Sidhom Ray Travers

Agricultural Biologist Aide

Jeffrey Dufour Don Harris Bryan Kriete Vanessa Lane Russell Lerner Raymond Schmidt

Administrative Support Staff

Robert Fernando, Sr. Accounting Technician Lori Herschfelt, Senior Account Clerk Rosemary Velez, Receptionist

FRUIT CROPS

CROP	YEAR	ACRES	PRODUCTION (TONS PER ACRE)	TOTAL PRODUCTION (TONS)	PRICE (PER TON)	TOTAL VALUE
STRAWBERRIES	2014	3,298	30.34	100,061	\$2,280	\$228,140,000
	2013	3,324	31.18	103,642	\$1,947	\$201,792,000
RASPBERRIES	2014	2,418	9.96	24,083	\$5,453	\$131,326,000
	2013	2,633	9.64	25,382	\$5,996	\$152,191,000
BLACKBERRIES	2014	813	6.19	5,032	\$6,956	\$35,006,000
	2013	790	6.44	5,088	\$6,671	\$33,939,000
MISC. BERRIES**	2014 2013	91 84				\$1,359,000 \$2,164,000
TOTAL BERRIES	2014 2013	6,620 6,831				\$395,831,000 \$390,086,000



APPLES, FRESH	2014	2,048	18.25	37,376	\$292	\$10,914,000
AND PROCESSED	2013	2,128	19.90	42,347	\$281	\$11,900,000
WINE GRAPES	2014	654	2.56	1,674	\$2,914	\$4,879,000
	2013	656	2.71	1,778	\$2,588	\$4,601,000
MISC. TREE AND VINE FRUIT***	2014 2013	292 292				\$381,000 \$278,000
TOTAL APPLE, WINE AND MISC. FRUIT***	2014 2013	2,994 3,076				\$16,174,000 \$16,779,000

**Miscellaneous Berries includes boysenberry, blueberries, currants, loganberry and ollalieberries.

*** Miscellaneous tree and vine fruit includes apricots, avocados, figs, kiwifruit, lemons, olives, peaches, pears, plums, persimmons, pomegranates, prunes and walnuts.

VEGETABLE CROPS

CROP	YEAR	ACRES	PRODUCTION (TONS PER ACRE)	TOTAL PRODUCTION (TONS)	PRICE (PER TON)	TOTAL VALUE
BRUSSELS SPROUTS	2014	1,117	10.29	11,494	\$986	\$11,333,000
	2013	1,104	11.19	12,354	\$1,178	\$14,553,000
LETTUCE, HEAD	2014	1,473	18.51	27,265	\$285	\$7,771,000
	2013	1,571	19.50	30,635	\$242	\$7,414,000
LETTUCE, LEAF	2014	1,804	14.37	25,923	\$448	\$11,614,000
	2013	1,659	13.78	22,861	\$454	\$10,379,000
MISC. VEGETABLES**	2014 2013	3,006 2,827				\$41,443,000 \$41,819,000
TOTAL VEGETABLES	2014 2013	7,400 7,161				\$72,161,000 \$74,165,000

**Miscellaneous Vegetables includes artichokes, beans, beets, broccoli, cabbage, cauliflower, celery, chicory, collards, cucumbers, herbs, kale, leeks, mushrooms, mustard, peas, pumpkins, radicchio, spinach, squash, vegetable seed, and other vegetables.



NURSERY CROPS

CROP	YEAR	ACRES	TOTAL VALUE
CUT FLOWERS &	2014	329	\$42,320,000
CUT GREENS*	2013	368	\$33,734,000
NURSERY STOCK**	2014	676	\$77,370,000
	2013	808	\$74,138,000

*Cut flowers and cut greens includes field and greenhouse production.

**Nursery stock includes the categories: Indoor Potted Plants, Landscape Plants and Other Plants. (Other plants include farm stock and Christmas trees.)

TOTAL NURSERY	2014	1,005	\$119,690,000
	2013	1,176	\$107,872,000



LIVESTOCK AND ANIMAL PRODUCTS

CROP	YEAR	TOTAL VALUE
TOTAL LIVESTOCK	2014	\$7,338,000
AND PRODUCTS*	2013	\$6,932,000

*livestock and products includes cattle, sheep, goats, llamas, ostriches, chickens, honey, mik and eggs.



TIMBER

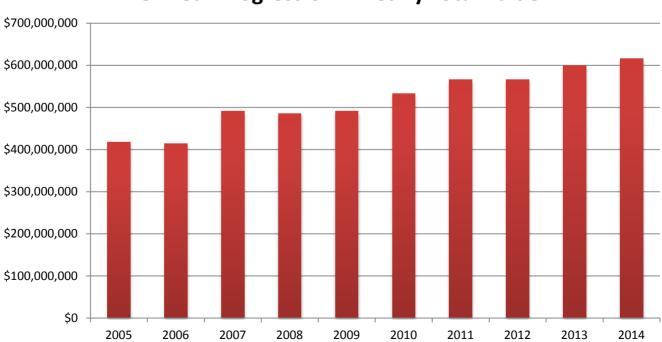
CROP	YEAR	Production (MILLION BOARD FEET)	TOTAL VALUE
TIMBER	2014	11,048	\$5,262,000
	2013	7,828	\$3,434,000
TOTAL TIMBER	2014	11,048	\$5,262,000
	2013	7,828	\$3,434,000

SUMMARY OF CROP REPORT VALUES

CROP	2013	2014
STRAWBERRIES, RASPBERRIES AND OTHER BERRIES	\$390,086,000	\$395,831,000
NURSERY CROPS	\$107,872,000	\$119,690,000
VEGETABLES	\$74,165,000	\$72,161,000
APPLES, WINE GRAPES AND OTHER TREE AND VINE FRUIT	\$16,779,000	\$16,174,000
LIVESTOCK AND ANIMAL PRODUCTS	\$6,932,000	\$7,338,000
TIMBER	\$3,434,000	\$5,262,000
	•	

TOTAL VALUE

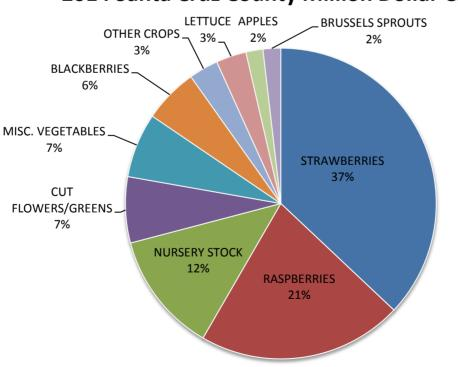
\$599,268,000 **\$616,456,000**



Ten Year Progression in Yearly Total Value

MILLION DOLLAR CROPS

STRAWBERRIES	\$228,140,000
RASPBERRIES	\$131,326,000
NURSERY STOCK	\$77,370,000
CUT FLOWERS & CUT GREENS	\$42,320,000
MISC. VEGETABLES	\$41,443,000
BLACKBERRIES	\$35,006,000
LETTUCE, HEAD & LEAF	\$19,385,000
BRUSSELS SPROUTS	\$11,333,000
APPLES	\$10,914,000
LIVESTOCK AND ANIMAL PRODUCTS	\$7,338,000
TIMBER	\$5,262,000
WINE GRAPES	\$4,879,000
MISC. BERRIES	\$1,359,000



2014 Santa Cruz County Million Dollar Crops

ORGANIC FARMING

There are more than 100 organic growers in Santa Cruz County with over 4,000 acres in organic crops. The figures below represent approximate acres and values registered with the State Organic Program.

Year	Acres	Value
2014	4,058	\$118,872,000
2013	4,060	\$90,033,000
2012	3,500	\$65,000,000
2011	3,500	\$27,000,000
2010	2,800	\$26,100,000

WEIGHTS AND MEASURES

The Weights and Measures Division provides protection to consumers and industry by ensuring the accuracy of weighing and measuring devices, verifying the quantity of packaged commodities and enforcing labeling and advertising standards for many petroleum products. The Division has four primary program areas: quantity control, which includes inspection of packaged commodities, price verification surveys and test purchases;



Various tools used by Weights and Measures inspectors to test the accuracy of weighing and measuring devices in the market place.

weighing and measuring device inspections; petroleum product quality and advertising inspections, and weighmaster inspections. In 2014 Weights and Measures inspectors performed over 5,000 device inspections and numerous audits. In addition, Weights and Measures inspectors addressed various complaints from our community regarding item price overcharges in the market place and concerns regarding inaccurate devices.

EXPORT COMMODITIES OF SANTA CRUZ COUNTY

Assorted Cut Flowers Assorted Cut Greens Assorted Nursery Plants Apple Arugula Bean Beet Bell pepper Blackberry Blueberry Bok Chov Broccoli **Brussels Sprouts** Cabbage Carrot Cauliflower

Celery Root Celery Chard Cilantro Collards Cucumber Dandelion Dill Eggplant Endive Escarole Fennel Frissee Raw Herb Tea in bulk Kale Leaf Lettuce

Leek Lettuce Mustard Napa Cabbage Parslev Pepper Radicchio Radish Radish Raspberry Rutabaga Spinach Squash Strawberrv Tomato Turnip

EXPORT TRADE PARTNERS OF SANTA CRUZ COUNTY

Aruba Australia Bahamas Canada Chile Costa Rica Germany Jamaica Japon Mexico Morocco Netherlands New Zealand Peru Portugal Qatar South Africa Spain Trinidad and Tobago United Kingdom

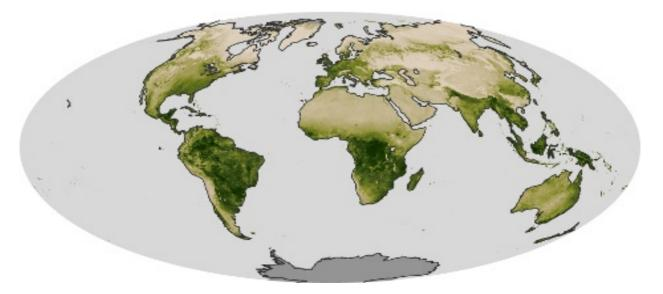


Image by NASA

QUARANTINE REJECTIONS

Markings- Intrastate	4
Markings - Interstate	141
Imported Fire Ant	7
Japanese Beetle	7
Citrus Pests	2
Citrus Canker	2
Burrowing and Reniform Nematodes	8
Peach Tree Diseases	1
Cereal Leaf Beetle	1
Colorado Potato Beetle	1
Ozonium Root Rot	2
European Pine Shoot Moth	1
Persimmon Root Borer	1
Cherry Fruit Fly	1
Pierce's Disease	1
Total Number of Rejections	180
(Post Office = 5)	
(UPS = 155)	
(Fed Ex = 12)	
(Incoming Truck = 8)	
Shipments Destroyed	136
Shipments Returned	3
Shipments Inspected and Released	41

PEST EXCLUSION

Interceptions

A-rated pest interceptions

Diaspididae Pseudaulacaspis cockerelli (False Oleander Scale)	1
Total A-rated pests intercepted	1
Q-rated pest interceptions	
Diaspididae	94
Thripidae	1
Coccidae	1
Aphididae	2
Pyralidae	3
Subulinidae	1
Total Q-rated pests intercepted	102

DEFINITIONS- RATINGS

"**A**"

A pest of known economic or environmental detriment and is either not known to be established in California or it is present in a limited distribution that allows for the possibility of eradication or successful containment. A-rated pests are prohibited from entering the state because, by virtue of their rating, they have been placed on the of Plant Health and Pest Prevention Services Director's list of organisms "detrimental to agriculture" in accordance with the FAC Sections 5261 and 6461.

"Q"

An organism or disorder suspected to be of economic or environmental detriment, but whose status is uncertain because of incomplete identification or inadequate information.

DETECTION ACTIVITIES

INSECT	TRAPS DEPLOYED	RESULTS
European Grape Vine Moth Detection traps	157	None captured
Medfly	172	None captured
Mexican Fruit Fly, other Anastrepha, Bactrocera & Ceratitis	181	None captured
Oriental Fruit Fly	75	None captured
Melon Fly	44	None captured
Gypsy Moth	245	None captured
Japanese Beetle	126	None captured
Glassy-Winged Sharpshooter	296 urban 22 nursery	None captured
Nantucket Pine Tree Moth	5	None captured
European Pine Shoot Moth	5	None captured

Inspections

Glassy Wing Sharpshooter inspections 689 (inspection of incoming plant shipments from GWSS infested areas) None captured



AGRICULTURAL COMMISSIONER SANTA CRUZ COUNTY 175 WESTRIDGE DRIVE WATSONVILLE, CA 95076